Discussion Website User Guide 11/18/2024 AEM

On this website you can create a new topic for discussion and you can add to the discussion of an existing topic. Topics are identified by an index number with a topic heading associated with the index number. You can identify your participation with a Username or ID if desired, this is optional. Leaving the Username blank will be identified as "anon" (anonymous).

Unless abuse prevails there is no need to login and have a password. So please keep the language civil, else I will have to create a need for user names and passwords.

There are two sections to the website.

- 1. Topic Text (Read Only No Edit Allowed)
- 2. Topic Opinion (You Enter Your Post Here)


Topic Selected:

This section is read only and contains either all topic entries or if a specific topic is selected all entries for that selected topic.

Topic Opinion

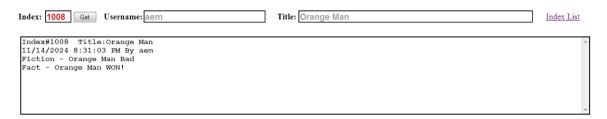
This is where you enter your text to be posted. You can enter a new topic or comment on a selected topic with your opinion.

Displaying and Selecting Topics




When you first enter the website the word "ALL" is in the Index box and all topics are displayed with the last topic on top (first). The Username and Title boxes are blank. Use the scroll bar to view the various topics. Each topic you view will show the index number, the title, the date the topic was created, the username, and the topic text.

To select a specific topic you replace "ALL" with the index number of the topic. The index number for the last topic in the example above is 1008. Replace "ALL" with 1008 and click the "Get" button.



The selected topic is displayed and the Username and Title boxes show the information the applicable information.

Posting Your Opinion to a Selected Topic



Enter your comments (opinion).

Enter your Username or ID.

You cannot change the Title because you are commenting on an existing title. Click the "Post" button.

Index: 1008 Get Username: aem Title: Orange Man	Index List
Index#1008 Title:Orange Man 11/14/2024 8:31:03 PM By aem Fiction - Orange Man Bad Fact - Orange Man WON!	
Index#1008 Title:Orange Man 11/18/2024 12:45:08 FM By Trump Supporter Orange man won big time and the Dems went wild with rage. Soon no more illegal invasion and destruction by Biden & Harris.	
	A
Topic Posted Successfully!	-
Post New Topic Username: Topic Title: Orange Man	

Your post will be added to the original topic and "Topic Posted Successfully!" will be displayed.

Posting a New Topic

Click the "New Topic" button.

We	will	soon	see	if Thu	une support	s Trump b	y confirming	y Matt	in the	ne Senate.	4
	Post	New	Topic	Use	ername: Tru	mp Suppoi	rter	To	pic Title	itle: Matt Gaetz	

Enter your topic text..
Enter your Username or ID.
Enter the Topic Title.
Click the "Post" button.

Your new topic will be posted and "New Topic Posted Successfully!" will be displayed.

.

Viewing the Index Page

You can see all the topics created on this website. Click the "Index List" link.

Index List

Order By Date	Order By Index	Order By Username	Order By Title	Descending Order
11/14/2024 8:31:03 PM	Index#1008	Username:aem	Title:Orange Man	A
11/13/2024 8:36:33 PM	4 Index#1006	Username:Jasper	Title:Senate Majority Leader	
11/13/2024 6:25:36 PM	4 Index#1006	Username:aem	Title:Senate Majority Leader	
11/11/2024 9:29:40 PM	4 Index#1007	Username:aem	Title:FEMA POLITICAL BIAS	
11/8/2024 3:23:11 PM	Index#1005	Username:aem	Title:Election 2024	
11/6/2024 4:21:49 PM	Index#1004	Username:aem	Title:Biden and Harris	
11/3/2024 1:20:49 PM	Index#1003	Username:aem	Title:Kamala Devi Harris	
10/30/2024 2:19:46 PM	4 Index#1002	Username:aem	Title:Supreme Court	
10/27/2024 3:18:07 PM	4 Index#1001	Username:aem	Title:Abortion (Murder)	
10/21/2024 1:15:57 PM	4 Index#1000	Username:aem	Title:Liz Cheney	
1				
1				
I				
				-
				F

Website Issues

I have no formal training and little experience developing websites.

I used vb.net in Visual Studio 2005.

Any suggestion and help will be appreciated.

I cannot figure out how to do the following:

Display this pdf user guide on a new tab in the same browser instead of in a new browser.

How to close a browser in vb.net code.

How to scroll down the page to a specified object

How to return to a page without losing previous data entries on that page

How to add a link in the middle of text in a text box